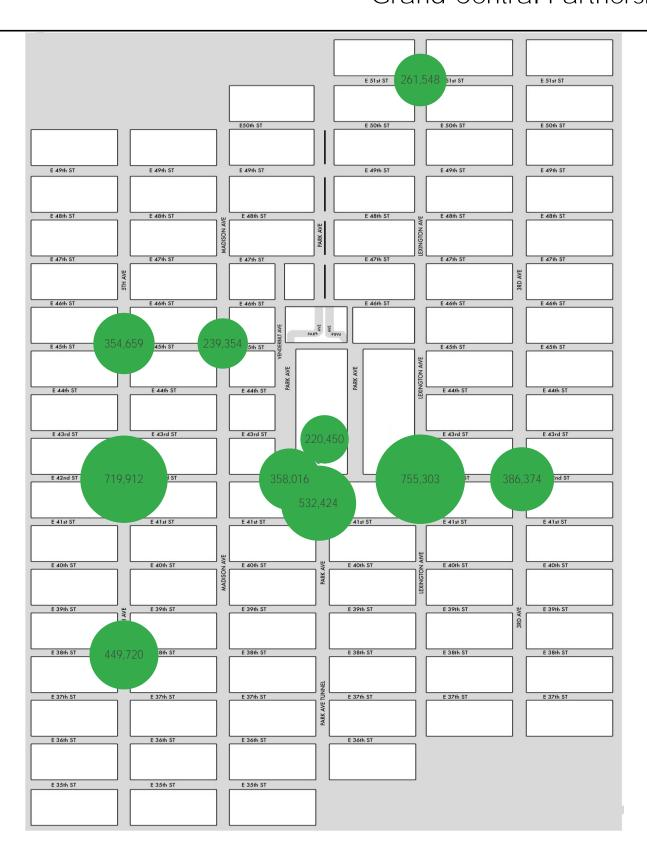
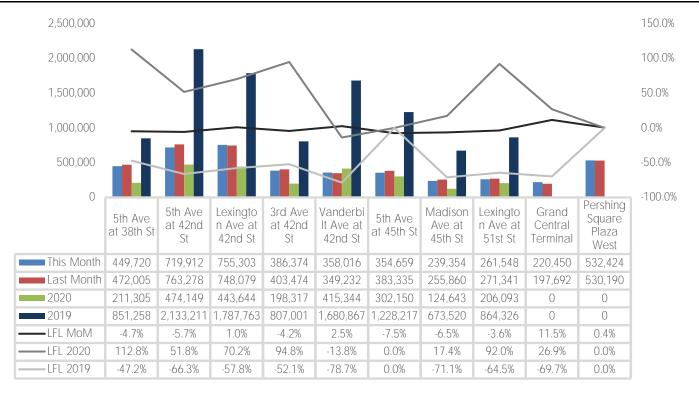
August 2021. 02 Aug 2021 - 29 Aug 2021 Pedestrian Report Grand Central Partnership

Мар

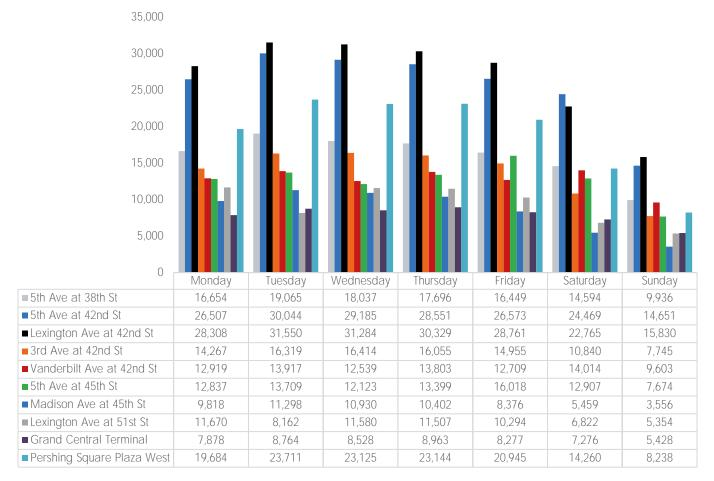


SPRINGBOARD.



^{*}Throughout this report, month-on-month trends are calculated using daily averages

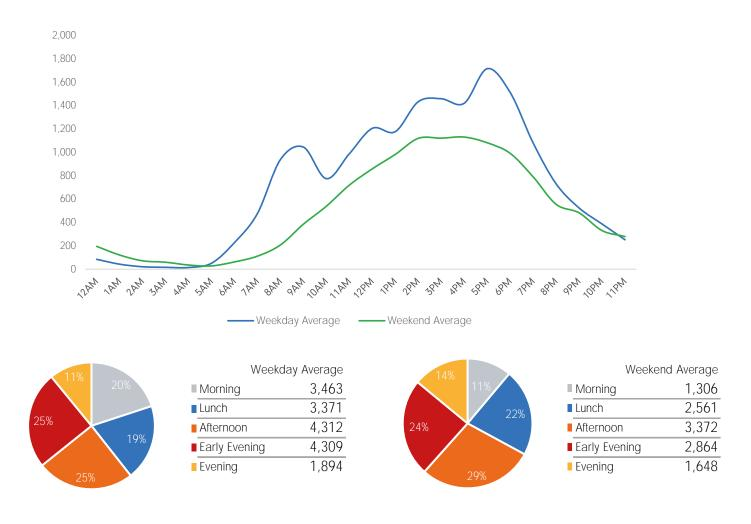
Average Pedestrian Counts by Weekday



^{*}counts for Grand Central Terminal are only for the entrance to Grand Central Terminal corner of Vanderbilt Ave and 42nd St

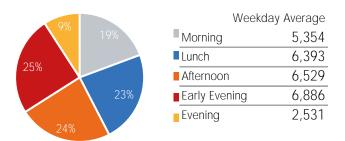
SB.

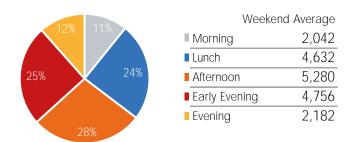
	Monday	Tuesday	Wednesday	Thursday	Friday	Saturday	Sunday
August Daily Average	16,654	19,065	18,037	17,696	16,449	14,594	9,936
July Daily Average	16,703	19,338	19,446	17,666	17,179	15,550	12,119
MoM% Change	-0.3%	-1.4%	-7.2%	0.2%	-4.2%	-6.1%	-18.0%
2020 Daily Average	8,075	8,372	7,627	8,203	8,399	6,139	6,013
% v 2020 Change	106.2%	127.7%	136.5%	115.7%	95.9%	137.7%	65.2%
2019 Daily Average	33,865	35,793	30,239	35,059	34,372	22,309	21,179
% v 2019 Change	-50.8%	-46.7%	-40.4%	-49.5%	-52.1%	-34.6%	-53.1%



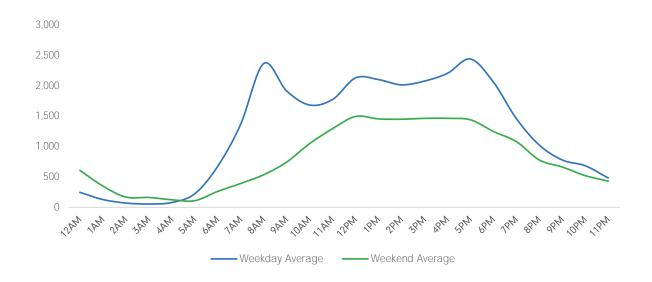
	Monday	Tuesday	Wednesday	Thursday	Friday	Saturday	Sunday
August Daily Average	26,507	30,044	29,185	28,551	26,573	24,469	14,651
July Daily Average	26,974	29,832	30,370	28,651	29,788	26,682	18,524
MoM% Change	-1.7%	0.7%	-3.9%	-0.4%	-10.8%	-8.3%	-20.9%
2020 Daily Average	18,124	18,365	18,885	18,344	18,838	14,402	11,580
% v 2020 Change	46.2%	63.6%	54.5%	55.6%	41.1%	69.9%	26.5%
2019 Daily Average	80,423	83,818	79,996	86,920	82,822	65,781	53,544
% v 2019 Change	-67.0%	-64.2%	-63.5%	-67.2%	-67.9%	-62.8%	-72.6%

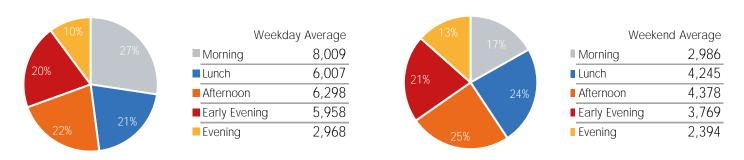




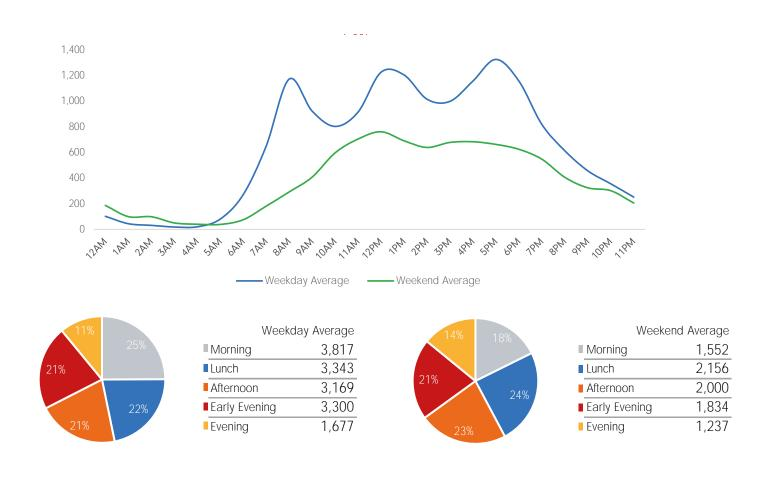


	Monday	Tuesday	Wednesday	Thursday	Friday	Saturday	Sunday
August Daily Average	28,308	31,550	31,284	30,329	28,761	22,765	15,830
July Daily Average	25,261	29,920	30,573	30,004	31,006	23,610	16,647
MoM% Change	12.1%	5.4%	2.3%	1.1%	-7.2%	-3.6%	-4.9%
2020 Daily Average	17,424	18,080	17,475	17,319	17,722	12,661	10,231
% v 2020 Change	62.5%	74.5%	79.0%	75.1%	62.3%	79.8%	54.7%
2019 Daily Average	69,256	70,333	70,445	74,175	71,448	50,236	41,048
% v 2019 Change	-59.1%	-55.1%	-55.6%	-59.1%	-59.7%	-54.7%	-61.4%



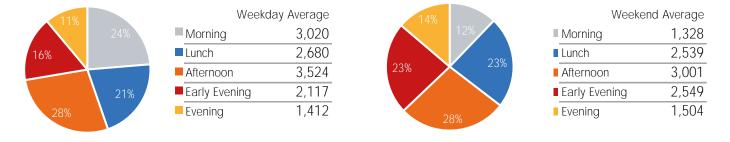


	Monday	Tuesday	Wednesday	Thursday	Friday	Saturday	Sunday
August Daily Average	14,267	16,319	16,414	16,055	14,955	10,840	7,745
July Daily Average	13,859	16,067	17,459	15,896	16,211	11,732	9,645
MoM% Change	2.9%	1.6%	-6.0%	1.0%	-7.7%	-7.6%	-19.7%
2020 Daily Average	7,372	8,552	9,084	7,888	8,205	4,750	3,729
% v 2020 Change	93.5%	90.8%	80.7%	103.5%	82.3%	128.2%	107.7%
2019 Daily Average	30,815	35,141	36,453	33,321	33,837	17,786	14,399
% v 2019 Change	-53.7%	-53.6%	-55.0%	-51.8%	-55.8%	-39.1%	-46.2%

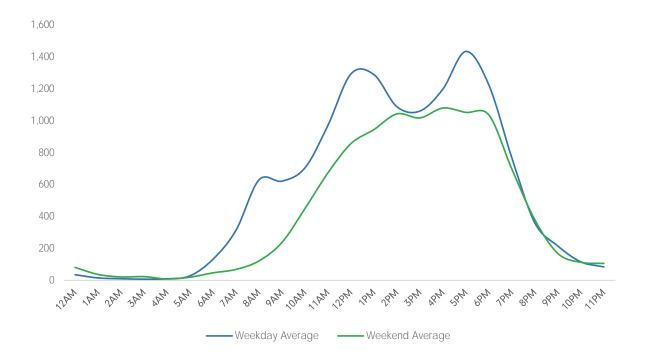


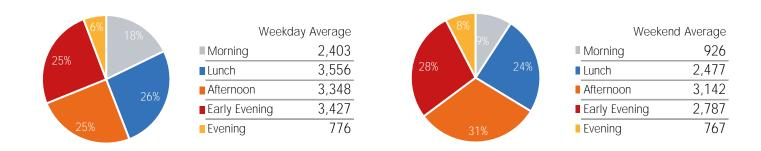
	Monday	Tuesday	Wednesday	Thursday	Friday	Saturday	Sunday
August Daily Average	12,919	13,917	12,539	13,803	12,709	14,014	9,603
July Daily Average	12,673	11,987	13,268	12,831	12,906	13,491	10,153
MoM% Change	1.9%	16.1%	-5.5%	7.6%	-1.5%	3.9%	-5.4%
2020 Daily Average	15,878	16,106	15,872	16,130	15,656	13,305	10,889
% v 2020 Change	-18.6%	-13.6%	-21.0%	-14.4%	-18.8%	5.3%	-11.8%
2019 Daily Average	62,739	63,225	62,099	66,096	63,850	56,561	45,648
% v 2019 Change	-79.4%	-78.0%	-79.8%	-79.1%	-80.1%	-75.2%	-79.0%



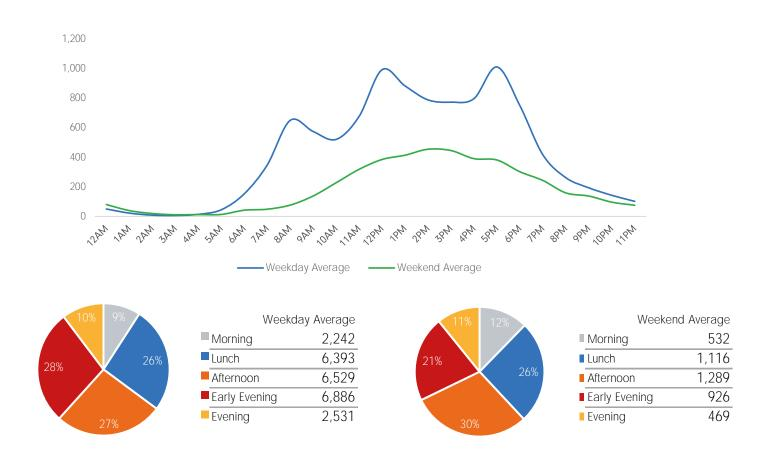


	Monday	Tuesday	Wednesday	Thursday	Friday	Saturday	Sunday
August Daily Average	12,837	13,709	12,123	13,399	16,018	12,907	7,674
July Daily Average	13,099	14,137	13,948	15,379	17,023	13,278	8,970
MoM% Change	-2.0%	-3.0%	-13.1%	-12.9%	-5.9%	-2.8%	-14.5%
2020 Daily Average	11,339	11,208	12,313	11,177	11,716	9,308	8,477
% v 2020 Change	13.2%	22.3%	-1.5%	19.9%	36.7%	38.7%	-9.5%
2019 Daily Average	47,590	49,047	47,302	48,988	47,812	35,000	31,317
% v 2019 Change	-73.0%	-72.1%	-74.4%	-72.6%	-66.5%	-63.1%	-75.5%

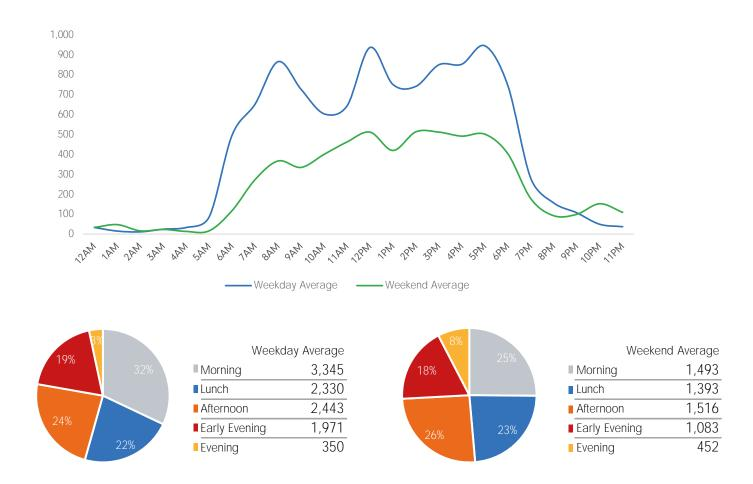




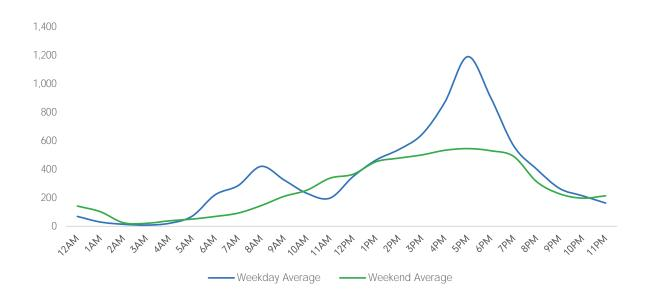
	Monday	Tuesday	Wednesday	Thursday	Friday	Saturday	Sunday
August Daily Average	9,818	11,298	10,930	10,402	8,376	5,459	3,556
July Daily Average	8,973	11,576	12,299	10,830	9,373	6,279	4,635
MoM% Change	9.4%	-2.4%	-11.1%	-3.9%	-10.6%	-13.1%	-23.3%
2020 Daily Average	5,212	5,407	5,680	5,832	4,825	2,303	1,903
% v 2020 Change	88.4%	109.0%	92.4%	78.4%	73.6%	137.0%	86.9%
2019 Daily Average	28,933	29,829	29,079	30,976	26,642	12,751	10,171
% v 2019 Change	-66.1%	-62.1%	-62.4%	-66.4%	-68.6%	-57.2%	-65.0%

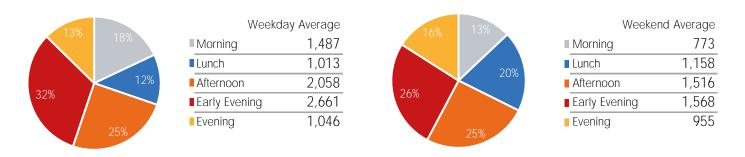


	Monday	Tuesday	Wednesday	Thursday	Friday	Saturday	Sunday
August Daily Average	11,670	8,162	11,580	11,507	10,294	6,822	5,354
July Daily Average	11,309	7,950	12,611	11,718	10,944	7,015	6,290
MoM% Change	3.2%	2.7%	-8.2%	-1.8%	-5.9%	-2.8%	-14.9%
2020 Daily Average	8,605	8,727	8,372	8,239	8,042	5,305	4,234
% v 2020 Change	35.6%	-6.5%	38.3%	39.7%	28.0%	28.6%	26.4%
2019 Daily Average	37,185	38,204	37,510	38,976	33,684	16,793	13,731
% v 2019 Change	-68.6%	-78.6%	-69.1%	-70.5%	-69.4%	-59.4%	-61.0%

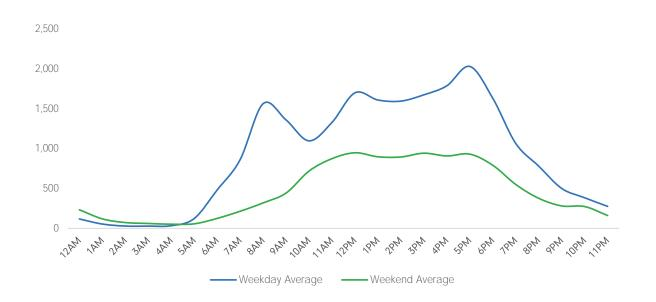


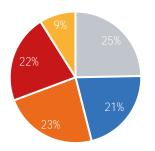
	Monday	Tuesday	Wednesday	Thursday	Friday	Saturday	Sunday
August Daily Average	7,878	8,764	8,528	8,963	8,277	7,276	5,428
July Daily Average	6,726	7,312	8,359	6,117	8,095	7,967	4,848
MoM% Change	17.1%	19.9%	2.0%	46.5%	2.2%	-8.7%	12.0%



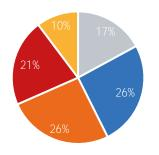


	Monday	Tuesday	Wednesday	Thursday	Friday	Saturday	Sunday
August Daily Average	19,684	23,711	23,125	23,144	20,945	14,260	8,238
July Daily Average	18,086	21,974	23,298	21,226	21,859	14,885	11,221
MoM% Change	8.8%	7.9%	-0.7%	9.0%	-4.2%	-4.2%	-26.6%



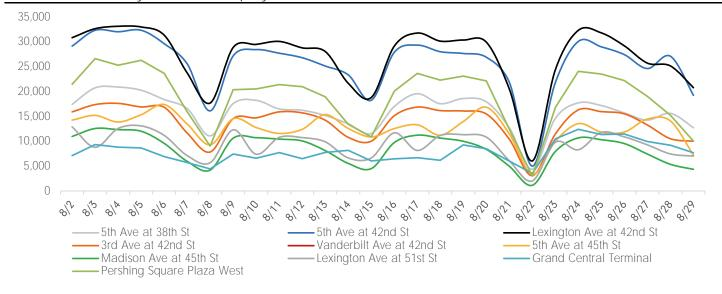


Weekda	y Average
Morning	5,366
Lunch	4,640
Afternoon	5,060
■ Early Evening	4,729
Evening	1,941



Average
1,821
2,721
2,747
2,273
1,093

Pedestrian Counts by Location Group by Date



Pedestrian Counts by Location Group by Date

	5th Ave at 38th St	42nd St	Lexington Ave at 42nd St	3rd Ave at 42nd St	Vanderbilt Ave at 42nd St	45th St	at 45th St	Lexington Ave at 51st St	
08/02/2021	17,434	29,136	30,832	15,905	12,916	14,249	10,966	12,893	
08/03/2021	20,746	32,316	32,640	17,376	14,312	15,205	12,568	8,801	
08/04/2021	20,902	32,027	33,124	17,617	12,695	13,871	12,340	12,580	
08/05/2021	20,261	32,324	32,989	16,906	14,972	15,343	12,013	13,089	
08/06/2021	18,397	29,631	31,345	16,838	10,675	17,390	9,581	11,183	
08/07/2021	16,566	25,569	23,747	11,652	13,444	13,472	5,964	7,116	
08/08/2021	11,083	16,117	17,697	7,846	8,876	9,291	4,212	5,689	
08/09/2021	17,582	27,179	28,872	14,560	11,765	14,537	10,624	12,305	
08/10/2021	18,229	28,438	29,480	14,715	9,902	12,767	10,721	7,389	
08/11/2021	16,510	27,708	30,080	15,910	10,074	11,576	10,434	10,783	
08/12/2021	16,231	26,802	28,786	15,712	9,322	12,409	10,066	10,735	
08/13/2021	15,192	25,129	28,054	14,231	12,049	15,371	8,125	9,886	
08/14/2021	13,505	23,351	21,657	10,787	15,771	12,577	5,546	6,644	
08/15/2021	11,568	18,250	18,798	10,018	12,180	10,873	4,501	6,649	
08/16/2021	17,001	27,889	29,137	15,132	15,216	12,550	9,739	11,693	
08/17/2021	19,560	29,338	31,761	16,871	14,986	13,316	11,223	8,159	
08/18/2021	17,555	28,014	30,138	16,167	13,066	11,214	10,636	11,173	
08/19/2021	18,605	27,658	30,358	16,088	15,183	13,982	9,994	11,321	
08/20/2021	17,942	26,903	29,930	15,484	14,438	16,842	8,375	10,829	
08/21/2021	12,695	21,854	20,505	10,411	11,258	11,488	4,965	6,074	
08/22/2021	4,382	5,005	6,055	3,096	3,394	3,344	1,149	2,047	
08/23/2021	14,599	21,822	24,389	11,469	11,777	10,010	7,943	9,788	
08/24/2021	17,723	30,082	32,318	16,313	16,468	13,546	10,681	8,298	
08/25/2021	17,181	28,990	31,794	15,963	14,321	11,832	10,308	11,785	
08/26/2021	15,685	27,418	29,181	15,512	15,734	11,861	9,534	10,882	
08/27/2021	14,265	24,630	25,715	13,267	13,675	14,467	7,422	9,276	
08/28/2021	15,611	27,102	25,150	10,508	15,584	14,090	5,362	7,452	
08/29/2021	12,710	19,230	20,771	10,020	13,963	7,186	4,362	7,029	

Pedestrian	Counts k	ΟV	Location	Group	o by	y Date cont.

Grand Central Square Plaza Terminal West 08/02/2021 7.099 21,453 08/03/2021 9,338 26,612 08/03/2021 8.816 25,290 08/08/2021 8.816 25,290 08/08/2021 6.925 23,650 08/08/2021 5.723 15,958 08/08/2021 4.439 9,047 08/09/2021 7.442 20,384 08/09/2021 7.442 20,384 08/09/2021 7.442 21,407 08/12/2021 6.489 20,970 08/11/2021 7.732 21,407 08/12/2021 6.489 20,970 08/13/2021 7.745 18,955 08/14/2021 8.158 13,426 08/15/2021 6.674 20,085 08/14/2021 6.704 23,648 08/18/2021 6.704 23,648 08/18/2021 6.704 23,648 08/18/2021 6.704 23,648 08/18/2021 6.704 23,648 08/18/2021 6.704 23,648 08/18/2021 6.704 23,648 08/18/2021 6.704 23,648 08/18/2021 6.704 23,648 08/18/2021 6.704 23,648 08/18/2021 6.704 23,648 08/18/2021 6.704 23,648 08/18/2021 6.704 23,648 08/18/2021 10,496 16,815 08/20/2021 3,522 2,981 08/22/2021 10,496 16,815 08/25/2021 11,472 23,572 08/25/2021 11,472 23,572 08/25/20	i cacsillali	Courts by	Location Group by be	ato cont.
Terminal West 08/02/2021 7.099 21,453 08/03/2021 9.338 26,612 08/04/2021 8.816 25,290 08/05/2021 6,925 23,650 08/06/2021 5,723 15,958 08/08/2021 4,439 9,047 08/09/2021 7,442 20,384 08/10/2021 6,607 20,522 08/11/2021 7,732 21,407 08/12/2021 6,489 20,970 08/13/2021 7,745 18,955 08/14/2021 6,053 10,888 08/16/2021 6,674 20,085 08/18/2021 6,704 23,648 08/18/2021 6,193 22,290 08/19/2021 9,270 23,101 08/20/2021 8,484 22,148 08/20/2021 6,022 12,420 08/23/2021 10,496 16,815 08/24/2021 11,372 23,512 08/26/2021 11,372 23,512				
08/02/2021 7.099 21,453 08/03/2021 9,338 26,612 08/04/2021 8,816 25,290 08/05/2021 6,851 26,300 08/06/2021 5,723 15,958 08/08/2021 4,439 9,047 08/09/2021 7,442 20,384 08/10/2021 6,607 20,522 08/11/2021 7,732 21,407 08/12/2021 6,489 20,970 08/13/2021 7,745 18,955 08/14/2021 8,158 13,426 08/15/2021 6,053 10,888 08/16/2021 6,704 23,648 08/18/2021 6,193 22,290 08/19/2021 9,270 23,101 08/20/2021 8,484 22,148 08/21/2021 10,496 16,815 08/24/2021 12,407 24,061 08/25/2021 11,372 23,512 08/26/2021 11,442 22,205 08/27/2021 9,952				
08/03/2021 9,338 26,612 08/04/2021 8,816 25,290 08/05/2021 8,651 26,300 08/05/2021 6,925 23,650 08/07/2021 5,723 15,958 08/08/2021 4,439 9,047 08/09/2021 7,442 20,384 08/10/2021 6,607 20,522 08/11/2021 7,732 21,407 08/12/2021 6,489 20,970 08/13/2021 7,745 18,955 08/14/2021 8,158 13,426 08/15/2021 6,053 10,888 08/16/2021 6,704 23,648 08/18/2021 6,704 23,648 08/19/2021 9,270 23,101 08/20/2021 9,270 23,101 08/20/2021 3,522 2,981 08/22/2021 3,522 2,981 08/24/2021 12,407 24,061 08/25/2021 11,372 23,512 08/25/2021 11,442 <t< td=""><td>00/00/2223</td><td></td><td></td><td></td></t<>	00/00/2223			
08/04/2021 8,816 25,290 08/05/2021 8,651 26,300 08/06/2021 6,925 23,650 08/07/2021 5,723 15,958 08/08/2021 4,439 9,047 08/09/2021 7,442 20,384 08/10/2021 6,607 20,522 08/11/2021 7,732 21,407 08/12/2021 6,489 20,970 08/13/2021 7,745 18,955 08/14/2021 8,158 13,426 08/15/2021 6,053 10,888 08/16/2021 6,704 23,648 08/18/2021 6,193 22,290 08/19/2021 9,270 23,101 08/20/2021 8,484 22,148 08/21/2021 6,022 12,420 08/22/2021 3,522 2,981 08/23/2021 10,496 16,815 08/24/2021 11,372 23,512 08/25/2021 11,442 22,205 08/27/2021 9,952 <				
08/05/2021 8,651 26,300 08/06/2021 6,925 23,650 08/07/2021 5,723 15,958 08/08/2021 4,439 9,047 08/09/2021 7,442 20,384 08/10/2021 6,607 20,522 08/11/2021 7,732 21,407 08/12/2021 6,489 20,970 08/13/2021 7,745 18,955 08/14/2021 8,158 13,426 08/15/2021 6,053 10,888 08/16/2021 6,474 20,085 08/18/2021 6,704 23,648 08/18/2021 6,193 22,290 08/19/2021 9,270 23,101 08/20/2021 8,484 22,148 08/21/2021 6,022 12,420 08/22/2021 10,496 16,815 08/23/2021 10,496 16,815 08/25/2021 11,442 22,205 08/27/2021 9,952 19,025 08/28/2021 9,199 15,235				
08/06/2021 6,925 23,650 08/07/2021 5,723 15,958 08/08/2021 4,439 9,047 08/09/2021 7,442 20,384 08/10/2021 6,607 20,522 08/11/2021 6,489 20,970 08/13/2021 6,489 20,970 08/13/2021 8,158 13,426 08/13/2021 6,053 10,888 08/16/2021 6,674 20,085 08/17/2021 6,704 23,648 08/18/2021 6,193 22,290 08/19/2021 9,270 23,101 08/21/2021 8,484 22,148 08/21/2021 3,522 2,981 08/22/2021 3,522 2,981 08/23/2021 10,496 16,815 08/28/2021 11,372 23,512 08/26/2021 11,442 22,205 08/27/2021 9,952 19,025 08/28/2021 9,199 15,235				
08/07/2021 5,723 15,958 08/08/2021 4,439 9,047 08/09/2021 7,442 20,384 08/10/2021 6,607 20,522 08/11/2021 7,732 21,407 08/12/2021 6,489 20,970 08/13/2021 7,745 18,955 08/14/2021 8,158 13,426 08/15/2021 6,053 10,888 08/16/2021 6,474 20,085 08/17/2021 6,704 23,648 08/18/2021 6,193 22,290 08/19/2021 9,270 23,101 08/20/2021 8,484 22,148 08/20/2021 6,022 12,420 08/22/2021 3,522 2,981 08/23/2021 10,496 16,815 08/25/2021 11,372 23,512 08/26/2021 11,442 22,205 08/27/2021 9,952 19,025 08/28/2021 9,199 15,235	08/05/2021			
08/08/2021 4,439 9,047 08/09/2021 7,442 20,384 08/10/2021 6,607 20,522 08/11/2021 7,732 21,407 08/12/2021 6,489 20,970 08/13/2021 7,745 18,955 08/14/2021 8,158 13,426 08/15/2021 6,053 10,888 08/16/2021 6,474 20,085 08/11/2021 6,704 23,648 08/18/2021 6,193 22,290 08/19/2021 9,270 23,101 08/20/2021 8,484 22,148 08/12/2021 6,022 12,420 08/21/2021 3,522 2,981 08/23/2021 10,496 16,815 08/24/2021 12,407 24,061 08/25/2021 11,372 23,512 08/26/2021 11,442 22,205 08/27/2021 9,952 19,025 08/28/2021 9,199 15,235	08/06/2021			
08/09/2021 7,442 20,384 08/10/2021 6,607 20,522 08/11/2021 7,732 21,407 08/12/2021 6,489 20,970 08/13/2021 7,745 18,955 08/14/2021 8,158 13,426 08/15/2021 6,053 10,888 08/16/2021 6,474 20,085 08/17/2021 6,704 23,648 08/18/2021 6,193 22,290 08/19/2021 9,270 23,101 08/20/2021 8,484 22,148 08/21/2021 6,022 12,420 08/22/2021 3,522 2,981 08/23/2021 10,496 16,815 08/24/2021 12,407 24,061 08/25/2021 11,372 23,512 08/26/2021 11,442 22,205 08/27/2021 9,952 19,025 08/28/2021 9,199 15,235	08/07/2021			
08/10/2021 6,607 20,522 08/11/2021 7,732 21,407 08/12/2021 6,489 20,970 08/13/2021 7,745 18,955 08/14/2021 8,158 13,426 08/15/2021 6,053 10,888 08/16/2021 6,474 20,085 08/17/2021 6,704 23,648 08/18/2021 6,193 22,290 08/19/2021 9,270 23,101 08/20/2021 8,484 22,148 08/21/2021 6,022 12,420 08/22/2021 3,522 2,981 08/23/2021 10,496 16,815 08/24/2021 12,407 24,061 08/25/2021 11,372 23,512 08/26/2021 11,442 22,205 08/27/2021 9,952 19,025 08/28/2021 9,199 15,235	08/08/2021			
08/11/2021 7,732 21,407 08/12/2021 6,489 20,970 08/13/2021 7,745 18,955 08/14/2021 8,158 13,426 08/15/2021 6,053 10,888 08/16/2021 6,474 20,085 08/17/2021 6,704 23,648 08/18/2021 6,193 22,290 08/19/2021 9,270 23,101 08/20/2021 8,484 22,148 08/21/2021 6,022 12,420 08/22/2021 3,522 2,981 08/23/2021 10,496 16,815 08/24/2021 12,407 24,061 08/25/2021 11,372 23,512 08/26/2021 11,442 22,205 08/27/2021 9,952 19,025 08/28/2021 9,199 15,235	08/09/2021	7,442	20,384	
08/12/2021 6,489 20,970 08/13/2021 7,745 18,955 08/14/2021 8,158 13,426 08/15/2021 6,053 10,888 08/16/2021 6,474 20,085 08/17/2021 6,704 23,648 08/18/2021 6,193 22,290 08/19/2021 9,270 23,101 08/20/2021 8,484 22,148 08/21/2021 6,022 12,420 08/22/2021 3,522 2,981 08/23/2021 10,496 16,815 08/24/2021 12,407 24,061 08/25/2021 11,372 23,512 08/26/2021 11,442 22,205 08/27/2021 9,952 19,025 08/28/2021 9,199 15,235	08/10/2021	6,607	20,522	
08/13/2021 7,745 18,955 08/14/2021 8,158 13,426 08/15/2021 6,053 10,888 08/16/2021 6,474 20,085 08/17/2021 6,704 23,648 08/18/2021 6,193 22,290 08/19/2021 9,270 23,101 08/20/2021 8,484 22,148 08/21/2021 6,022 12,420 08/22/2021 3,522 2,981 08/23/2021 10,496 16,815 08/24/2021 12,407 24,061 08/25/2021 11,372 23,512 08/26/2021 11,442 22,205 08/27/2021 9,952 19,025 08/28/2021 9,199 15,235 08/28/2021 9,199 15,235	08/11/2021	7,732	21,407	
08/14/2021 8,158 13,426 08/15/2021 6,053 10,888 08/16/2021 6,474 20,085 08/17/2021 6,704 23,648 08/18/2021 6,193 22,290 08/19/2021 9,270 23,101 08/20/2021 8,484 22,148 08/21/2021 6,022 12,420 08/22/2021 3,522 2,981 08/23/2021 10,496 16,815 08/24/2021 12,407 24,061 08/25/2021 11,372 23,512 08/26/2021 11,442 22,205 08/27/2021 9,952 19,025 08/28/2021 9,199 15,235	08/12/2021	6,489	20,970	
08/15/2021 6,053 10,888 08/16/2021 6,474 20,085 08/17/2021 6,704 23,648 08/18/2021 6,193 22,290 08/19/2021 9,270 23,101 08/20/2021 8,484 22,148 08/21/2021 6,022 12,420 08/22/2021 3,522 2,981 08/23/2021 10,496 16,815 08/24/2021 12,407 24,061 08/25/2021 11,372 23,512 08/26/2021 11,442 22,205 08/27/2021 9,952 19,025 08/28/2021 9,199 15,235	08/13/2021	7,745	18,955	
08/16/2021 6,474 20,085 08/17/2021 6,704 23,648 08/18/2021 6,193 22,290 08/19/2021 9,270 23,101 08/20/2021 8,484 22,148 08/21/2021 6,022 12,420 08/22/2021 3,522 2,981 08/23/2021 10,496 16,815 08/24/2021 12,407 24,061 08/25/2021 11,372 23,512 08/26/2021 11,442 22,205 08/27/2021 9,952 19,025 08/28/2021 9,199 15,235 08/28/2021 9,199 15,235	08/14/2021	8,158	13,426	
08/17/2021 6,704 23,648 08/18/2021 6,193 22,290 08/19/2021 9,270 23,101 08/20/2021 8,484 22,148 08/21/2021 6,022 12,420 08/22/2021 3,522 2,981 08/23/2021 10,496 16,815 08/24/2021 12,407 24,061 08/25/2021 11,372 23,512 08/26/2021 11,442 22,205 08/27/2021 9,952 19,025 08/28/2021 9,199 15,235	08/15/2021	6,053	10,888	
08/18/2021 6,193 22,290 08/19/2021 9,270 23,101 08/20/2021 8,484 22,148 08/21/2021 6,022 12,420 08/22/2021 3,522 2,981 08/23/2021 10,496 16,815 08/24/2021 12,407 24,061 08/25/2021 11,372 23,512 08/26/2021 11,442 22,205 08/27/2021 9,952 19,025 08/28/2021 9,199 15,235	08/16/2021	6,474	20,085	
08/19/2021 9,270 23,101 08/20/2021 8,484 22,148 08/21/2021 6,022 12,420 08/22/2021 3,522 2,981 08/23/2021 10,496 16,815 08/24/2021 12,407 24,061 08/25/2021 11,372 23,512 08/26/2021 11,442 22,205 08/27/2021 9,952 19,025 08/28/2021 9,199 15,235	08/17/2021	6,704	23,648	
08/20/2021 8,484 22,148 08/21/2021 6,022 12,420 08/22/2021 3,522 2,981 08/23/2021 10,496 16,815 08/24/2021 12,407 24,061 08/25/2021 11,372 23,512 08/26/2021 11,442 22,205 08/27/2021 9,952 19,025 08/28/2021 9,199 15,235	08/18/2021	6,193	22,290	
08/21/2021 6,022 12,420 08/22/2021 3,522 2,981 08/23/2021 10,496 16,815 08/24/2021 12,407 24,061 08/25/2021 11,372 23,512 08/26/2021 11,442 22,205 08/27/2021 9,952 19,025 08/28/2021 9,199 15,235	08/19/2021	9,270	23,101	
08/21/2021 6,022 12,420 08/22/2021 3,522 2,981 08/23/2021 10,496 16,815 08/24/2021 12,407 24,061 08/25/2021 11,372 23,512 08/26/2021 11,442 22,205 08/27/2021 9,952 19,025 08/28/2021 9,199 15,235	08/20/2021	8,484	22,148	
08/22/2021 3,522 2,981 08/23/2021 10,496 16,815 08/24/2021 12,407 24,061 08/25/2021 11,372 23,512 08/26/2021 11,442 22,205 08/27/2021 9,952 19,025 08/28/2021 9,199 15,235		6,022	12,420	
08/23/2021 10,496 16,815 08/24/2021 12,407 24,061 08/25/2021 11,372 23,512 08/26/2021 11,442 22,205 08/27/2021 9,952 19,025 08/28/2021 9,199 15,235		3,522	2,981	
08/24/2021 12,407 24,061 08/25/2021 11,372 23,512 08/26/2021 11,442 22,205 08/27/2021 9,952 19,025 08/28/2021 9,199 15,235		10,496	16,815	
08/25/2021 11,372 23,512 08/26/2021 11,442 22,205 08/27/2021 9,952 19,025 08/28/2021 9,199 15,235		12,407	24,061	
08/26/2021 11,442 22,205 08/27/2021 9,952 19,025 08/28/2021 9,199 15,235		11,372	23,512	
08/27/2021 9,952 19,025 08/28/2021 9,199 15,235	,	11,442	22,205	
08/28/2021 9,199 15,235				
7/0/				
	08/29/2021	7,696	10,036	